

**SHIELDO**<sup>TM</sup>  
WATERPROOFING SPECIALIST



**5/10 YEARS**  
**WARRANTY**

**TORCH ON SYSTEM (MINERAL)**  
**OUTDOOR WATERPROOFING**


[www.shieldo.com.my](http://www.shieldo.com.my)



# Torch On System

## Highly-Reliable Waterproofing

### The **Most Effective** Waterproofing Solution



### The Color Choice Is Yours!




Normal Grey



Mix Grey




Green



BEFORE



APPLY BITUMEN



AFTER

# Mineral Membrane



Covered Area:  
Rooftop/Balcony/Car Porch

## OUTDOOR WATERPROOFING

# Sand Membrane





Covered Area:  
F&B Kitchen Area/ Bar Counter Area/ Toilet/ Cold Room Area

## INDOOR WATERPROOFING

# TORCH ON SYSTEM

## BITUMEN PRIMER

- WATERPROOF COATING



## MINERAL / SAND

THICKNESS : 3mm / 3.5MM / 4MM

- Expose System (Mineral Membrane)
- Unexposed System (Sand Membrane)



**5 / 10 YEARS**  
WARRANTY



**THICKNESS**  
3mm / 3.5mm  
/ 4mm



**HIGHLY DURABLE**



**WEATHER**  
RESISTANCE




**INSTALLED BY**  
PROFESSIONAL WORKER

# SURFACE PREPARATION




**1. Clean entire floor surface to remove dirt around the exposed areas.**



**2. Apply cement and sand to filled up those existing exposed holes and angle fillet at the edges and upturn accordingly.**

**3. Applying Bitumen Primer based Waterproof coating at the rate of 1Kg/m<sup>2</sup>.**



**4. Applying Mineral/Sand Membrane, heat resistant Waterproofing Sheet Membrane**

# Torch On System Reference



**Mahkamah Tinggi, Ipoh**



**Greentown Square, Ipoh**



**Bangkok Bank Building**



**Church of the Divine Mercy, Shah Alam**



**Mahkota Garden Cheras**



**Pandan Residence 1 Johor**



**Senawang, Negeri Sembilan**



**Zefer Hill Residence Puchong**



**Bandar Hussin Onn Avenue 4**



**Sierra Residence**

